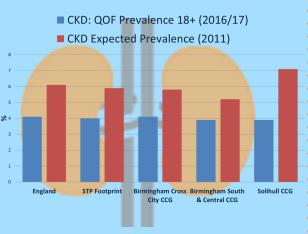
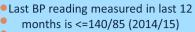


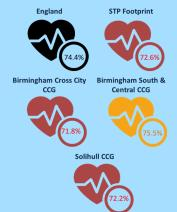
BIRMINGHAM & SOLIHULL STP

Birmingham & Solihull STP is a region with a 1.1 million footprint population and covers 3 Clinical Commissioning Groups (CCG's)

Chronic Kidney Disease (CKD)



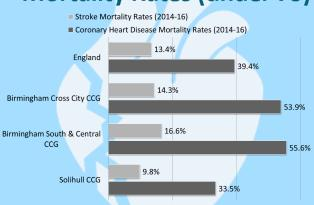




Diabetes nce, 17+ (2016/17) eveloper of Diabetes (Undiagnosed and Diagnosed)



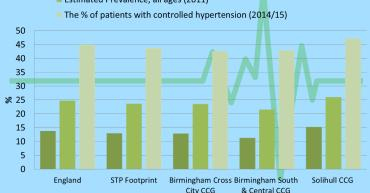
Mortality Rates (under 75)



Hypertension

■ Hypertension: QOF Prevalence, all ages (2016/17)

■ Estimated Prevalence, all ages (2011)



Renal Replacement Therapy (RRT)



■ % of all people receiving RRT as Kidney Transplant
■ % of all people receiving RRT as Home Dialysis
■ % of all people receiving RRT as Hospital Dialysis

60

50

40

20

10

0

City CCG

Birmingham Cross Birmingham South Solihull CCG

& Central CCG

STP Footprint

England