

NHS England

NHS Continuing Healthcare and NHSfunded Nursing Care Report

Quarter 2 Report, England 2018-19



NHS England Continuing Healthcare and NHS-funded Nursing Care Report

Quarter 2 Report, England 2018-19, Official Statistics

Version number: 1.0

First published: 8th November 2018

Updated:

Prepared by: NHS England, Operational Information for Commissioning

Classification: OFFICIAL

OFFICIAL

1	Executive Summary	. 4
2	Introduction	. 5
	2.1 NHS Continuing Healthcare2.2 Standard NHS CHC2.3 Fast Track	. 5
3	2.4 NHS Continuing Healthcare Assessment 2.4.1 Standard NHS CHC Assessment 2.4.2 Fast Track Assessment 2.4.3 Previously Unassessed Period of Care 2.4.4 Local Resolution Requests 2.5 NHS-funded Nursing Care NHS Continuing Healthcare	. 5 . 5 . 6 . 6
J	3.1 NHS Continuing Healthcare	. 7
	3.1.2 Year to Date	. 8 . 9
	3.2 NHS-funded Nursing Care 3.2.1 Snapshot 3.2.2 Year to Date	12 12
4	3.3 Notes	13
	4.1 NHS Continuing Healthcare 4.1.1 Snapshot 4.1.2 Year to Date 4.1.3 In Quarter 4.2 NHS-funded Nursing Care 4.2.1 Snapshot 4.2.2 Year to Date	13 14 14 16 16
5	4.3 Population based measures	16
	 5.1 Quality Commitment	18 19 19
•	 5.6 Confidentiality, Transparency and Security 5.7 Impartiality, Objectivity, Integrity 5.8 Coherence and Comparability 5.9 Population Methodology 	19 20 20 20
6	Additional Information	
7	6.1 Feedback welcome 6.2 Contact Information Glossary	21

1 Executive Summary

This quarterly report publishes data on <u>NHS Continuing Healthcare (NHS CHC)</u> activity in England. The data are published as official statistics, from information generated during the course of day-to-day business, some key components of which are collected by NHS England to monitor application of the National Framework for NHS Continuing Healthcare and NHS-funded Nursing Care ¹ ('the National Framework').

This publication is relevant to Clinical Commissioning Groups (CCGs), patients, the public and other stakeholders with an interest in the provision of NHS Continuing Healthcare in England.

NHS England has worked with stakeholders, including the Department of Health and Social Care and CCGs, to present the data in an appropriate context so that they can be interpreted accurately by a range of users.

The report provides data relating to the financial year 2018-19 with respect to NHS CHC activity information in England. Quarterly information relates to quarter two (1st July to 30th September 2018), snapshot information relates to the last day of quarter two (30th September 2018), and year to date information relates to the first day of the financial year (1st April 2018) up to the end of the reporting quarter (30th September 2018 for Q2). Data are published on a quarterly basis to a preannounced timetable².

Some historical information on NHS CHC activity is published by NHS Digital and can be found on their website³. This includes the number of people assessed as newly eligible for NHS CHC in the quarter and the total number of people eligible for NHS CHC at the end of the quarter (snapshot). Prior to Q3 2016/17 this included Total CHC (Fast Track and Standard NHS CHC combined). From Q3 2016/17 the data included a split by Standard and Fast Track eligibility.

NHS CHC data quality is assured in line with the UK Statistics Authority Code of Practice. For more details, see our Data Quality Statement (Section 5).

4

¹ NHS CHC National Framework: https://www.gov.uk/government/publications/national-framework-for-nhs-continuing-healthcare-and-nhs-funded-nursing-care

² NHS England statistical calendar: https://www.england.nhs.uk/statistics/12-months-statistics-calendar/

³ NHS Digital: https://www.digital.nhs.uk/

2 Introduction

2.1 NHS Continuing Healthcare

NHS Continuing Healthcare means a package of ongoing care that is arranged and funded solely by the NHS where the individual has been assessed and found to have a 'primary health need' as set out in the National Framework for NHS Continuing Healthcare and NHS-funded Nursing Care. Such care is provided to an individual aged 18 or over, to meet health and associated social care needs that have arisen as a result of disability, accident or illness ⁴.

2.2 Standard NHS CHC

These are NHS CHC cases which are not Fast Track. This includes those that have been agreed eligible via the standard NHS CHC assessment route (i.e. positive checklist, DST etc.) and those Fast Track cases that have been reviewed and changed to Standard NHS CHC. This does not include Previously Unassessed Periods of Care (PUPoCs).

2.3 Fast Track

The Fast Track tool is used where an appropriate clinician considers that a person should be fast tracked for NHS CHC because that person has a rapidly deteriorating condition which may be entering a terminal phase. The person may need NHS CHC funding to enable their needs to be urgently met (e.g. to enable them to go home to die or to provide appropriate end of life support to be put in place either in their own home or in a care setting).

2.4 NHS Continuing Healthcare Assessment

2.4.1 Standard NHS CHC Assessment

In the case of Standard NHS CHC, the term "assessment" refers to individuals that have had a Decision Support Tool/ Multidisciplinary Team recommendation and a verified 'eligible' or 'not eligible' decision on NHS CHC eligibility from the CCG. Individuals found not eligible for NHS CHC may be eligible for NHS-funded Nursing Care or a Joint Funded individual package of care.

2.4.2 Fast Track Assessment

In the case of Fast Track, individuals with a rapidly deteriorating condition that may be entering a terminal phase may require 'fast tracking' for immediate provision of NHS Continuing Healthcare. The Fast Track Tool should be completed by an appropriate clinician, who should give the reasons why the person meets the criterion required for the fast-tracking decision. 'Appropriate clinicians' are those persons who are, pursuant to National Health Service Act ⁵, responsible for an individual's diagnosis, treatment or care and who are medical practitioners or registered nurses. The clinician should have an appropriate level of knowledge or experience of the type

⁴ NHS CHC National Framework: https://www.gov.uk/government/publications/national-framework-for-nhs-continuing-healthcare-and-nhs-funded-nursing-care

⁵ http://www.legislation.gov.uk/ukpga/2006/41/contents

of health needs, so that they are able to comment reasonably on whether the individual has a rapidly deteriorating condition that may be entering a terminal phase.

2.4.3 Previously Unassessed Period of Care

Claims for Previously Un-assessed Periods of Care (PUPoC) refer to a specific request to consider eligibility for a past period of care, where there is evidence that the individual should have been assessed for eligibility for NHS CHC funding. PUPoCs may relate to either deceased or ongoing eligible cases.

2.4.4 Local Resolution Requests

A local resolution request is a request to the CCG to review an eligibility decision, by the individual or their representative, following a full assessment undertaken using the Decision Support Tool (or by use of the Fast Track Pathway tool).

2.5 NHS-funded Nursing Care

NHS-funded Nursing Care (FNC) is the funding provided by the NHS to care homes with nursing to support the provision of nursing care by a registered nurse. Since 2007 FNC has been based on a single band rate. In all cases individuals should be considered for eligibility for NHS CHC before a decision is reached about the need for FNC.

3 NHS Continuing Healthcare

3.1 NHS Continuing Healthcare

3.1.1 Snapshot

Referrals

The number of incomplete Standard NHS CHC referrals exceeding 28 calendar days was 4,194 as at the last day of Q2 2018-19. Of these:

- 729 exceeded by up to 2 weeks;
- 437 exceeded by more than 2 weeks and up to 4 weeks:
- 939 exceeded by more than 4 weeks and up to 12 weeks;
- 800 exceeded by more than 12 weeks and up to 26 weeks;
- 1,289 exceeded by more than 26 weeks.

Activity

The total number of people eligible for NHS CHC was 55,904 as at the last day of Q2 2018-19. Of these, 36,947 were eligible for Standard NHS CHC and 18,957 were eligible for Fast Track NHS CHC.

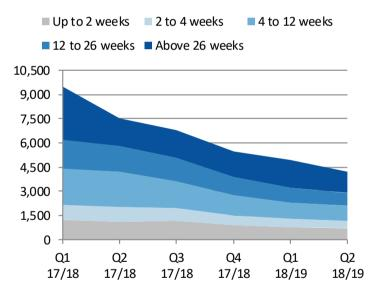


Figure 1: Snapshot – Total number of incomplete referrals (by weeks over 28 days since start of referral)

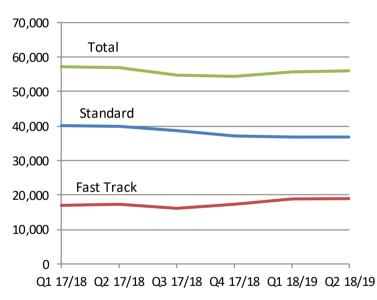


Figure 2: Snapshot – Total number of people eligible for NHS
Continuing Healthcare

Local Resolution Requests

The total number of incomplete local resolution requests to CCGs for NHS CHC was 2,918 as at the last day of Q2 2018-19.

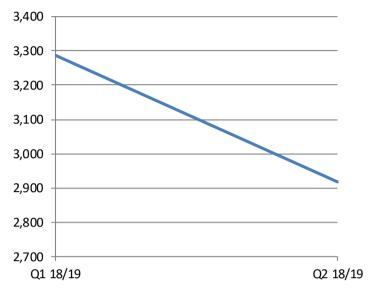


Figure 3: Snapshot - Total number of incomplete local resolution requests to CCGs

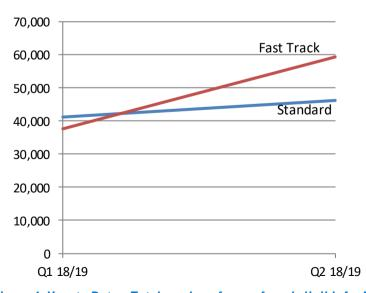
3.1.2 Year to Date

Activity

The total cumulative number of cases eligible year to date for NHS CHC was 105,653 up to the end of Q2 2018-19. Of these, 46,254 were Standard NHS CHC and 59,399 Fast Track NHS CHC.

Previously Unassessed Periods of Care (PUPoC)

The total cumulative number of cases eligible year to date for previously unassessed periods of care NHS CHC was 346 up to the end of Q2 2018-19.



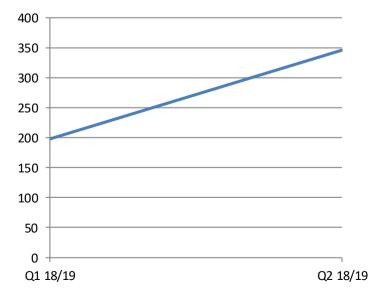


Figure 4: Year to Date – Total number of cases found eligible for NHS Continuing Healthcare

Figure 5: Year to Date – Total number of PUPoC cases agreed eligible for NHS Continuing Healthcare

3.1.3 In Quarter

Referrals

The total number of new referrals was 42,511 in Q2 2018-19. Of these, 18,763 were via the Standard NHS CHC assessment and 23,748 were via the Fast Track assessment route.

The total number of referrals completed was 43,126 in Q2 2018-19. Of these, 19,553 were via the Standard NHS CHC assessment route and 23,573 were via the Fast Track assessment.

Of 19,553 Standard NHS CHC referrals completed, 13,913 (71%) were completed within 28 calendar days in Q2 2018-19.

The total number of referrals discounted before assessment was 4,135 in Q2 2018-19. Of these, 3,197 were via the Standard NHS CHC assessment route and 938 were via the Fast Track assessment.

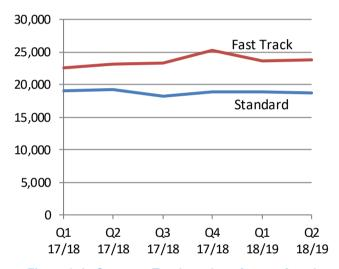


Figure 6: In Quarter – Total number of new referrals

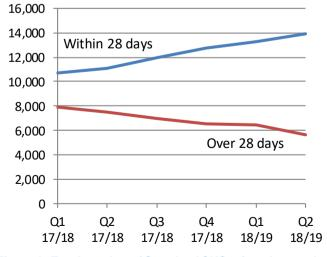


Figure 8: Total number of Standard CHC referrals completed within 28 days⁷

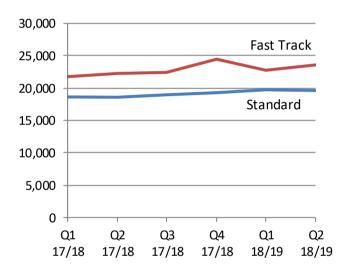


Figure 7: In Quarter – Total number of referrals completed⁶

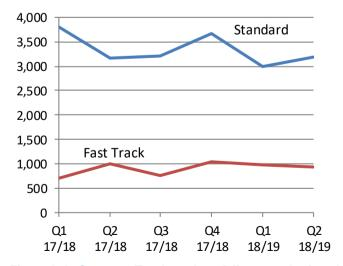


Figure 9: In Quarter – Total number of discounted referrals

⁶ See section 4.1.3 for definition of completed referrals

Assessments

The total number of people assessed for NHS CHC was 38,991 in Q2 2018-19. Of these,16,356 were via the Standard NHS CHC assessment route and 22,635 were via the Fast Track assessment route.

The total number of people assessed as eligible for NHS CHC was 26,680 in Q2 2018-19. Of these, 4,045 were eligible via the Standard NHS CHC assessment route and 22,635 were eligible via the Fast Track assessment route.

The total number of people assessed as not eligible for NHS CHC was 12,311 in Q2 2018-19. Of these, 12,311 were via the Standard NHS CHC assessment route and 0 were via the Fast Track assessment route.

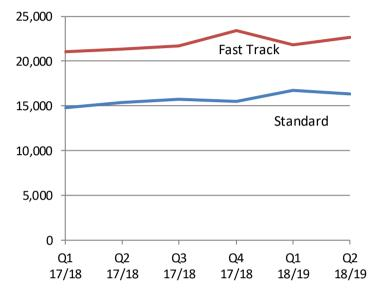


Figure 10: In Quarter - Total number of people assessed for NHS Continuing Healthcare



Figure 12: In Quarter – Total number of people assessed as not eligible for NHS Continuing Healthcare

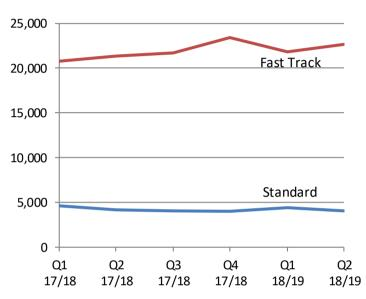


Figure 11: In Quarter – Total number of people assessed as eligible for NHS Continuing Healthcare

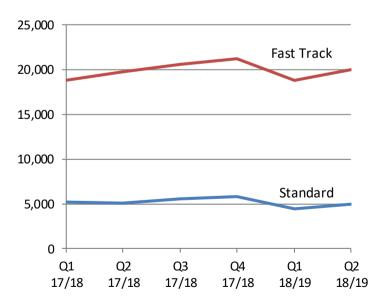


Figure 13: In Quarter – Total number of people no longer eligible for NHS Continuing Healthcare

⁷ See section 4.1.3 for definition of completed referrals

Other in quarter activity

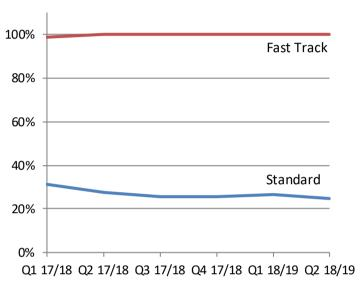
The total number of people no longer eligible for NHS CHC was 24,887 in Q2 2018-19. Of these, 4,912 were Standard NHS CHC cases and 19,975 were Fast Track cases.

Conversion Rates⁸

The Standard NHS CHC assessment conversion rate was 25% and the Fast Track assessment conversion rate was 100%.

The Standard NHS CHC referral conversion rate was 21% and the Fast Track referral conversion rate was 96%.

For further details on the Fast Track conversion rates see Section 4.1.3.



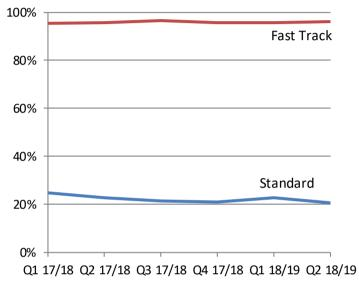


Figure 14: Assessment conversion rate

Figure 15: Referral conversion rate

Number of Decision Support Tools (DSTs) completed

The total number of DSTs completed for the Standard NHS CHC assessment route was 15,794 in Q2 2018-19. Of these, 1,950 (12%) were completed in an acute hospital setting.

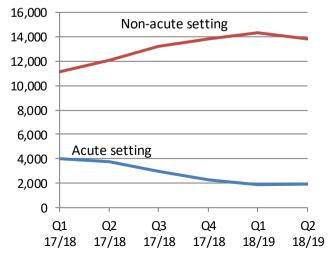


Figure 16: Decision Support Tools completed

⁸ Please see Section 4.1.3 for conversion rate definitions

3.1.4 Local Resolution Requests

The total number of local resolution requests to CCGs completed was 887 in Q2 2018-19. Of these, 159 (18%) resulted in eligibility.

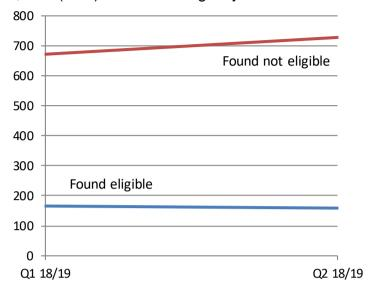


Figure 17: Snapshot – Total number of local resolution requests to CCGs completed in quarter

3.2 NHS-funded Nursing Care

3.2.1 Snapshot

Activity

The total number of people eligible for NHS-funded Nursing Care was 77,411 as at the last day of Q2 2018-19.

3.2.2 Year to Date

Activity

The total cumulative number of people eligible year to date for NHS-funded Nursing Care was 99,395 up to the end of Q2 2018-19.

3.3 Notes

The National Framework for NHS Continuing Healthcare and NHS-funded Nursing Care was introduced in England in 2007, and later revised in 2009, 2012 and 2018. Since 1st July 2013 NHS Digital has produced 'experimental statistics' on total numbers NHS CHC eligible at the end of the quarter (snapshot) and numbers newly NHS CHC eligible in the quarter. Previously these datasets were released by the Department of Health and Social Care. NHS Digital no longer publishes NHS Continuing Healthcare and NHS-funded Nursing Care statistics.

3.4 Missing Data

In Q2 2018-19, 195 CCGs contributed to this statistical publication.

Revisions to published data are assessed according to the NHS England revisions policy9.

The impact of missing data varies depending on the measure being considered. The impact of single CCG omissions will generally be minimal. A notable exception would be where a CCG has contributed heavily to a previous period's activity (such as a very high activity figure). The absence of such a CCG could materially impact England-level activity or performance.

To assess the impact of missing data, we analyse how the omission of a CCG's data would have affected the previous period's activity. Each metric is recalculated at the England-level and any significant (typically more than 1%) changes are identified. As all CCGs contributed to the Q2 2018-19 publication no missing data impact assessment is needed.

4 Measures of Activity

4.1 NHS Continuing Healthcare

	Snapshot	Year to Date	In Quarter
Referrals	Х	-	X
Assessments	-	-	Х
Activity	X	Χ	X
Conversion Rates	-	-	Х
Local Resolution Requests	х	-	х
Previously Unassessed Period of Care	-	Х	-
Decision Support Tool	-	-	X

Table 1: NHS CHC (Standard and Fast Track)

	Snapshot	Year to Date	In Quarter
Activity	X	X	-

Table 2: NHS-funded Nursing Care

The datasets accompanying this report provide information on the number of people eligible for NHS Continuing Healthcare funding including the following metrics.

4.1.1 Snapshot

Activity: Numbers eligible

This is an isolated observation of the number of people eligible for NHS CHC as at the last day of the reporting quarter. Snapshot activity is included by Standard NHS CHC cases, Fast Track cases, and total cases (Standard and Fast Track NHS CHC).

⁹ NHS England revisions policy: https://www.england.nhs.uk/statistics/code-compliance/

Referrals: Number of incomplete referrals

The total number of cases waiting to be concluded that have exceeded 28 calendar days as at the last day of the quarter. A further breakdown of incomplete referrals exceeding 28 days is by five time bands. These are:

- a) Exceeding by up to 2 weeks;
- b) Exceeding by more than 2 and up to 4 weeks;
- c) Exceeding by more than 4 and up to 12 weeks;
- d) Exceeding by more than 12 and up to 26 weeks;
- e) Exceeding by more than 26 weeks.

Incomplete referrals relate to Standard NHS CHC cases only.

Local Resolution Requests: Incomplete Requests

Total number of incomplete local resolution requests to CCGs as at end of quarter. A local resolution request is complete at the point the outcome of the local resolution process is communicated to the patient or their representative (e.g. the date a decision letter is sent).

4.1.2 Year to Date

Activity: Numbers eligible

Cumulative activity is a running total of **all** NHS CHC eligible cases *for any period* within the year to date even if they also became no longer eligible within the year to date. The figure includes those that were already eligible at the beginning of the financial year in addition to any that became newly eligible within the year to date up to the end of the current reporting quarter. Year to Date activity is included by Standard NHS CHC cases, Fast Track cases, and total cases (Standard and Fast Track NHS CHC).

Previously Unassessed Period of Care: Cases agreed eligible

The total number of previously unassessed periods of care requests resulting in eligibility within the year to date up to the end of the current reporting quarter.

4.1.3 In Quarter

Activity: Total number of assessments

The total number of assessments completed in the quarter. In quarter activity is included by Standard NHS CHC cases, Fast Track cases, and total cases (Standard and Fast Track NHS CHC).

Activity: Total number assessed as eligible

The total number of individuals agreed eligible for NHS CHC in the quarter. In quarter activity is included by Standard NHS CHC cases, Fast Track cases, and total cases (Standard and Fast Track NHS CHC).

Activity: Number assessed as not eligible

The total number of individuals agreed not eligible for NHS CHC in the quarter. In quarter activity is included by Standard NHS CHC cases, Fast Track cases, and total cases (Standard and Fast Track NHS CHC).

Activity: Number no longer eligible

The total number of cases found no longer eligible in the quarter, for example individuals that have been reviewed who no longer meet the eligibility criteria or individuals that have passed away. This includes those that were agreed eligible but turned down funding and any who passed away before a package could be put in place.

Referrals: The total number of new referrals

A referral is the earliest notification (to the CCG or organisation acting on behalf of the CCG) that *full consideration* for NHS CHC is required (e.g. a *positive* checklist, Fast Track Tool or other notification that full consideration is required).

Referrals: The total number of referrals completed

A referral is complete when there has been a verified decision on NHS CHC eligibility or the referral has been discounted before this stage. Examples of discounted cases include deceased individuals, interim funders, withdrawn, cases closed without carrying out an assessment for other reasons etc.

Referrals: The total number of referrals discounted before assessment

Examples of discounted referrals include people referred for fully funded interim care in discharge to assess arrangements, people who deteriorate and need further acute treatment, referrals made via a 'positive' checklist but further quality assurance of the paperwork identifies that the checklist is negative, withdrawn, cases closed without carrying out an assessment for other reasons.

Referrals: The total number of Standard NHS CHC referrals completed within 28 Days

The total number of Standard NHS CHC referrals that were completed within 28 calendar days. 28 days referral time starts from the earliest notification (to the CCG or organisation acting on behalf of the CCG) that *full consideration* for NHS CHC is required (e.g. a *positive* checklist or other notification that full consideration is required). Referral time ends at the date the CCG makes a verified decision on eliqibility (or referral is discounted).

Conversion Rate: Assessment

The number of people agreed eligible in the quarter as a percentage of the total number of people assessed in the quarter.

Conversion Rate: Referral

The number of people agreed eligible in the quarter as a percentage of the total number of referrals completed in the quarter.

Decision Support Tool Assessments (DSTs)

Number of Decision Support Tools completed in the quarter. Includes only DSTs completed as a result of a referral (either as a result of a new referral or as a result of an NHS-funded Nursing Care review if needs have changed). Activity also records if the DST was completed in an acute hospital setting.

Local Resolution Requests: Completed Requests

Total number of local resolution requests to CCGs completed in quarter. Activity also records, of those local resolutions completed in a quarter, the number of requests resulting in eligibility for NHS Continuing Healthcare (either Standard or Fast Track).

4.2 NHS-funded Nursing Care

4.2.1 Snapshot

Activity: Numbers Eligible

Total number of people eligible for NHS-funded Nursing Care as at the last day of the quarter.

4.2.2 Year to Date

Activity: Numbers Eligible

Total number of cases eligible for NHS-funded Nursing Care year to date i.e. all cases eligible for any time between 1st April up to and including the last day of the quarter.

4.3 Population based measures

In the datasets accompanying this report people eligible at the end of the quarter (snapshot) are provided per 50,000 population.

Populations are produced by NHS Digital based on GP Practice populations for those aged 18 and over. These figures are produced on a quarterly basis so the latest figures can be used each quarter for a more accurate position.

Using figures per 50,000 population in our datasets contributes to monitoring consistency in decision making for NHS Continuing Healthcare.

5 Data Quality Statement

From 1st July 2018, NHS Continuing Healthcare data have been collected via NHS Digital's SDCS data collection system.

It is essential to note that there may be variations between CCGs, Regional Teams and Regions when compared against each other. This could be due to a wide variety of reasons including (but not limited to) the age dispersion within the local population, variations between geographical areas in terms of their levels of health needs, and the availability of other local services, for example step down beds, intermediate care, rehabilitation services, and other CCG community services. In terms of Fast Track NHS CHC there is a wide variety between CCGs in terms of end of life (EOL) services that may or may not be available which may impact levels of Fast Track NHS CHC. Examples of possible EOL services include hospice beds, hospice at home services, night sitting services, and out-of-hours provision of specialist palliative care. These factors therefore need to be taken into consideration when viewing the data.

The populations used are GP practice populations aged 18 and above. This is the most relevant available dataset to use because NHS CHC funding is only applicable to adults aged 18 and over, and for the majority of cases NHS CHC is based on the practice a person belongs to. However, some out of area cases may be funded by the originating CCG but the GP practice may change to that of the CCG area where they are moved to. This means that a number of cases may form part of one CCG's activity but be included in a different CCG's registered GP population. This tends to apply to care home placements rather than domiciliary packages. The number of cases to which this scenario applies is unknown but the impact on overall figures is likely to be small. However, this is a factor that needs to be taken into consideration when viewing the data, especially if a given CCG has a lot of out of area placements set up in this way compared to other CCGs.

The data are published as official statistics. All endeavours are made to ensure the data are as accurate as possible however some of the data submitted by CCGs may represent an estimation of activity.

Factors impacting data quality include the following:

- Local NHS CHC databases help CCGs record information on their NHS CHC activity and provide data for reporting requirements. However, changes to an existing system or implementation of a new system can impact data quality whilst CCGs work to migrate and clean their data. Routine data cleansing and backlogs of information waiting to be input onto systems in times of high workload may also impact data quality.
- Systematic submission validations within CCG reports improve data quality and minimise incomplete or erroneous entries.
- Additional automated validation checks applied to the data post submission also contribute to improving data quality. Queries arising from the validation checks are raised with the CCGs who provided the data. CCGs are then able to resubmit data or provide NHS England with further explanation of the figures.

- Late notifications from providers on the status of individual cases can sometimes mean activity information is later found to be inaccurate after submission deadlines e.g. a given provider may give a CCG late notification that a number of people included in their activity had passed away before quarter end but not notify them of this until after report deadlines.
- This publication was first released in Q1 2017-18. All endeavours are made to
 ensure the data are as accurate as possible however some of the data
 submitted by CCGs may represent an estimation of activity. The data may
 also be subject to data quality issues, especially in early quarters, whilst CCGs
 become accustomed to new reporting and submission processes, definitions
 and guidance, and alignment of local systems.

5.1 Quality Commitment

This data undergoes a number of quality assurance checks including comparisons to data provided for previous quarters where applicable. NHS CHC data is published as soon after collection as possible whilst still maintaining enough time for these quality assurance procedures.

5.2 Accuracy and Reliability

NHS CHC data is collected from CCGs for NHS patients in England. Data is submitted quarterly to NHS England via SDCS. SDCS is the online tool used by NHS England for the collection and sharing of NHS performance data.

CCGs review and sign off the data and NHS England performs central validation checks to ensure good data quality.

CCGs submit the most up to date and accurate position possible at the time of the quarterly submission, however these figures can sometimes change due to circumstances beyond the submitting organisation's control e.g. late identification of internal data quality issues or errors with reporting, late notification from providers of people passing away, data cleansing, backdated changes to packages etc. Although CCGs have the opportunity to amend their data this is not always possible weeks or months after the original data submission. Confounding variables may include reliance on other individuals, departments or organisations to provide corrected data, capacity issues, turnover of staff, and changes in local systems that originally provided the data etc. This should therefore be taken into consideration if making comparisons between quarters or with other data sources, and in the event that such comparisons may appear anomalous.

Throughout our datasets, all figures per 50,000 population are rounded to two decimal places. Using figures per 50,000 population in this report contributes to monitoring consistency in decision making for NHS CHC.

This publication contains links to a number of related publications, these links have been checked and are correct as at the date of publication.

5.3 Timeliness and Punctuality

CHC activity data are published every quarter as official statistics. Current data can be found on the NHS England statistics website¹⁰. CHC activity figures are published to a pre-announced timetable¹¹.

5.4 Accessibility and Clarity

This publication provides data and information in written and table formats to aid understanding of the topic and the data involved. A spreadsheet accompanies the report which shows all the data provided at CCG level. These data are also available in a CSV file format. All data are accessible via the NHS England website.

5.5 Cost, Performance and Respondent Burden

The data are collected by NHS England from CCGs local systems. The data collection has been approved by the Data Co-Ordination Board (ref DCB2117¹²). CCG systems do enable some automated extractions of the required data.

5.6 Confidentiality, Transparency and Security

The data are aggregate numbers of people presented at CCG level. However, relevant disclosure control will be applied to potentially sensitive data when necessary. In particular, suppression of data will be used to protect patient confidentiality. No patient identifiable data are included.

CCGs have a legal responsibility to provide care to those with a primary health need meeting the eligibility criteria set out in the National Framework. This publication informs the Department of Health and Social Care, NHS England and CCGs, and allows them to monitor consistency of access to assessment, care provision and support.

The data are used to monitor the impact of the National Framework and inform policy developments in this area. The data also allow commissioning organisations to benchmark their activity with others, and ensure that implementation of the National Framework is consistent and correct.

NHS England has engaged with representatives from the Department of Health and Social Care, CCGs and other key stakeholders in developing this report, to ensure it meets the needs of its potential users.

These official statistics are collected from CCGs, based on data extracted from local systems.

¹⁰ NHS England statistics: https://www.england.nhs.uk/statistics/

¹¹ NHS England statistical calendar: https://www.england.nhs.uk/statistics/12-months-statistics-calendar/

¹² NHS Digital: DCB2117 NHS Continuing Healthcare Data Set

5.7 Impartiality, Objectivity, Integrity

NHS CHC data methodology changes are announced ahead of publication where necessary. Methodology changes are made in line with the UK Statistics Authority Code of Practice. Changes are applied so that data continuity and comparability is prioritised.

Data published are subject to revision, and incorporate any revisions submitted by CCGs in line with NHS England's revision policy¹³.

A list of pre-announcement stakeholders which have 24 hour early access to NHS CHC data can be found on the NHS England CHC website¹⁴.

5.8 Coherence and Comparability

It is essential to note that there may be variations between CCGs, Regional Teams and Regions when compared against each other.

The population methodology contributes to variation between CCGs. This is because there are no weightings included in the GP populations that allow for demographical differences in the composition and health needs of each population, they are simply a count. Whereas this population base may not be perfect for NHS CHC purposes, it is the closest available fit for this cohort.

5.9 Population Methodology

As NHS CHC funding is, in the majority, based on the practice an individual belongs to the most relevant dataset to use is GP practice populations aged 18 and over.

These populations are received from NHS Digital which produces these data on a quarterly basis so the latest figures can be used each quarter for a more accurate position.

Populations based on GP practice registrations provide a long standing and consistent method which is preferable as it is unlikely to be subject to significant change. However, as the populations are not weighted they do not take into account differing levels of need or demographics (e.g. age dispersion across the local population). This should be taken into account when interpreting results.

The calculation used to derive figures per 50,000 population is:

This translates as 'for every 50,000 people there is Y amount of activity'.

¹³ https://www.england.nhs.uk/statistics/code-compliance/

¹⁴ https://www.england.nhs.uk/statistics/statistical-work-areas/nhs-chc-fnc/

6 Additional Information

This report provides an overview of NHS Continuing Healthcare activity statistics in England for Q2 2018-19. It has been developed according to the UK Statistical Authorities Code of Practice¹⁵.

6.1 Feedback welcome

We welcome feedback on the content and presentation of NHS Continuing Healthcare statistics within this statistical press notice and those published on the NHS England website. If you have any comments on this, or any other issues regarding NHS Continuing Healthcare statistics, please email england.chcdata@nhs.net.

6.2 Contact Information

For press enquiries, please contact the NHS England media team at nhsengland.media@nhs.net or call 0113 825 0958/0959.

The person responsible for producing this publication is: **Antony Richard Lee**Operational Information for Commissioning

NHS England

5E24, Quarry House, Quarry Hill, Leeds LS2 7UE

england.chcdata@nhs.net

21

¹⁵ https://www.statisticsauthority.gov.uk/monitoring-and-assessment/code-of-practice/

7 Glossary

Term	Description
Clinical Commissioning Group (CCG)	CCGs are responsible for commissioning healthcare services to meet the reasonable needs of the persons within their local area, except for those services that NHS England or local authorities are responsible for commissioning ¹⁶ .
Decision Support Tool (DST)	The purpose of the Decision Support Tool (DST) is to support the application of the National Framework and inform consistent decision making The DST should be used in conjunction with the guidance in the National Framework. The DST tool can be found on the GOV.UK Continuing Healthcare website.
Eligible	Individual who is or has been deemed eligible to receive NHS Continuing Healthcare funding.
Fast track assessment route	Individuals with a rapidly deteriorating condition that may be entering a terminal phase, may require 'fast tracking' for immediate provision of NHS Continuing Healthcare.
Fast Track tool	The Fast Track Tool should be completed by an appropriate clinician, who should give the reasons why the person meets the criterion required for the fast-tracking decision. The Fast Track tool can be found on the GOV.UK NHS Continuing Healthcare website.
Joint Funded	A package of care which is part funded by the NHS.
Local Resolution Request	A local resolution request is a request to the CCG to review an eligibility decision, by the individual or their representative, following a full assessment undertaken using the Decision Support Tool (or by use of the Fast Track Pathway tool).
Multidisciplinary Team (MDT)	In the context of NHS Continuing Healthcare, a multidisciplinary team is a team of at least two professionals, usually from both the health and the social care disciplines.
NHS Continuing Healthcare	NHS Continuing Healthcare means a package of ongoing care that is arranged and funded solely by the NHS where the individual has been assessed and found to have a 'primary health need' as set out in the National Framework for NHS Continuing Healthcare and NHS-funded Nursing Care. Such care is provided to an individual aged 18 or over, to meet health and associated social care needs that have arisen as a result of disability, accident or illness.
NHS-funded Nursing Care	NHS-funded Nursing Care (FNC) is the funding provided by the NHS to care homes with nursing to support the provision of nursing care by a registered nurse. Since 2007 FNC has been based on a single band rate. In all cases individuals should be considered for eligibility for NHS CHC before a decision is reached about the need for FNC.

 $^{16} \ The \ functions \ of \ Clinical \ Commissioning \ Groups: \underline{https://www.gov.uk/government/publications/the-functions-of-clinical-commissioning-groups-updated-to-reflect-the-final-health-and-social-care-act-2012$

OFFICIAL

Term	Description
Previously Unassessed Period of Care	Claims for Previously Un-assessed Periods of Care (PUPoC) refer to a specific request to consider eligibility for a past period of care, where there is evidence that the individual should have been assessed for eligibility for NHS CHC funding. PUPoCs may relate to either deceased or ongoing eligible cases.
Primary Health Need	'Primary health need' is a concept developed by the Secretary of State to assist in deciding which treatment and other health services it is appropriate for the NHS to provide. Where a person has been assessed to have a 'primary health need', they are eligible for NHS Continuing Healthcare. Deciding whether this is the case involves looking at the totality of the relevant needs. Where an individual has a primary health need and is therefore eligible for NHS Continuing Healthcare, the NHS is responsible for providing all of that individual's assessed health and social care needs.
Standard NHS CHC (non Fast Track)	NHS CHC cases which are not Fast Track. This includes those that have been agreed eligible via the standard NHS CHC assessment route (i.e. positive checklist, DST etc.) and those Fast Track cases that have been reviewed and changed to Standard NHS CHC. Does not include Previously Unassessed Periods of Care (PUPoCs).
Standard NHS CHC assessment route	Assessment route for individuals who have not been referred for assessment via the Fast Track assessment route.