

Giving employed carers access to your GP online services

Patient Guide

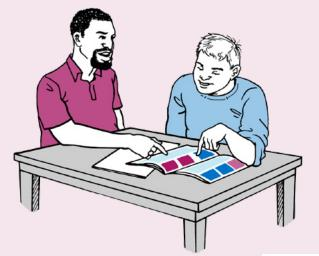
easy read





Reading this booklet

This booklet uses easy words and pictures to help you understand more about GP online services.



You might want to read through it with someone else to support you to understand it more.



Contents

Your carer's responsibilities - Page 6

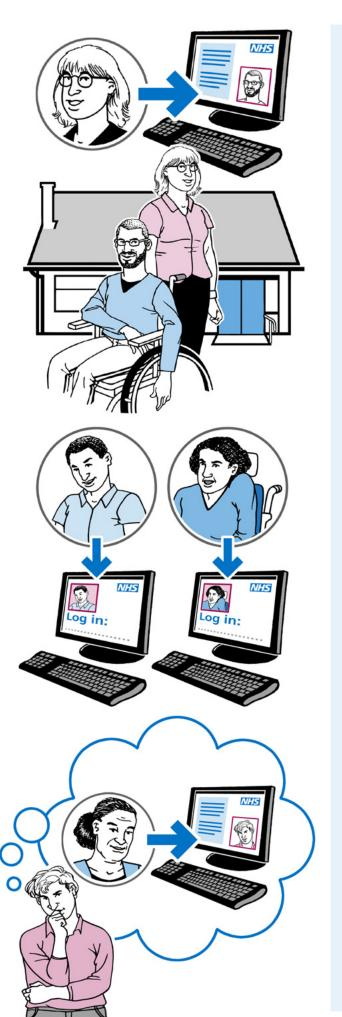
Tick list of what you want your carer to be able to do on your GP online services - Page 8

How can I stop the service? - Page 10

Why you may want to stop access - Page 11

Further information - Page 12


Help and support - Page 12



If you have a carer, you can give them access to your GP online services.

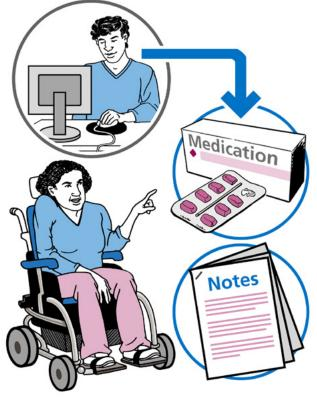
Your GP surgery will give them separate log in details.

You can decide if you want your carer to have access to your GP online services, depending on your needs.



They can be carers employed directly by you or carers who work for an agency.

They might be a friend or a member of your family who helps you to look after yourself.



You choose which GP online services you want your carer to use, if any.



You might want them to:

Book and cancel appointments


Order repeat prescriptions

Look at your GP record and notes



For more information, ask your surgery for 'Giving another person access to your GP online services' leaflet.

Your carer's responsibilities



You can add details of how you would like your carer to use your GP online services to their contract.



If your carer doesn't have a contract, you can put the information in the chart on pages 8 and 9 in this document and ask them to sign it.



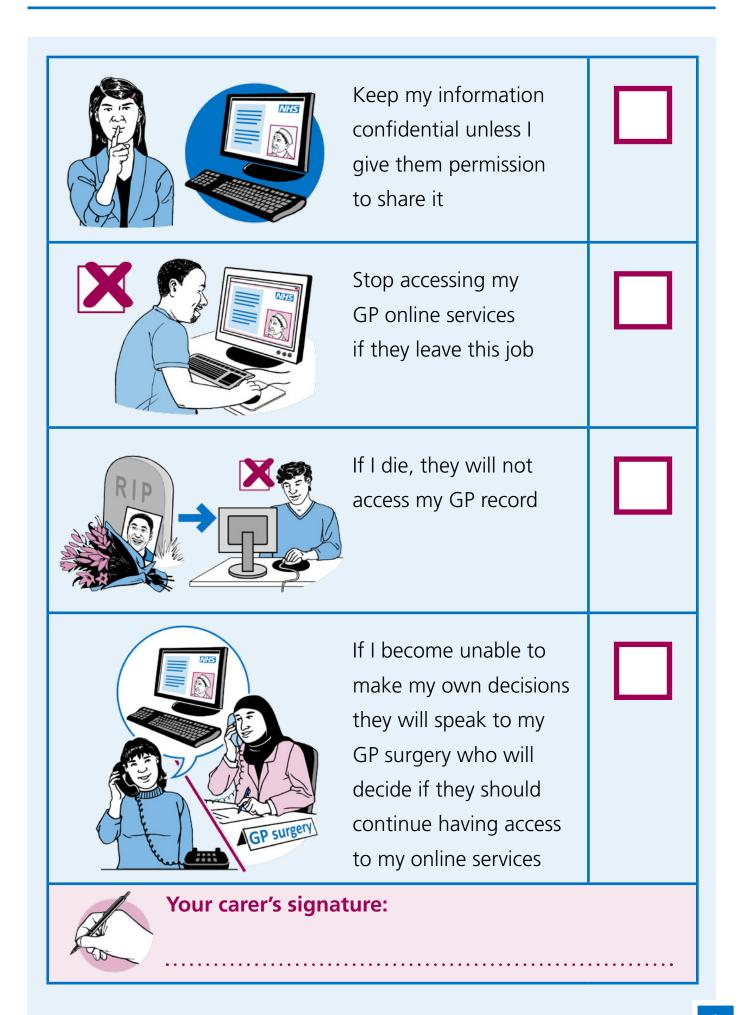
Signing it means they understand and agree to their responsibilities.



This will also help you to remember what you have asked them to do.

Tick the boxes that you agree with. My carer can use my GP online services to:

MAY MAY	Book and cancel my appointments	
EIIS EIIS	Order my repeat prescriptions	
NHS NHS	Look at part of my GP record	
Notes	Look at my full GP record	
	Speak to my doctors and nurses. Ask and answer questions about my health.	



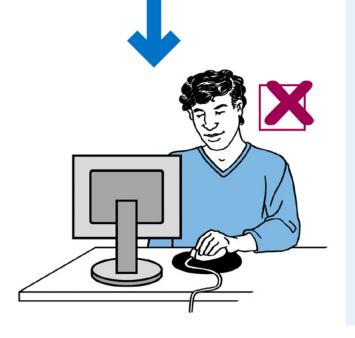
How can I stop the service?



You can choose to take away access to your GP online services from your chosen person at any time.



To stop the service, you need to let your surgery know you would like them to switch off online access for your chosen person and give them the reason.



Your surgery will then stop the service and your chosen person will not be able to use their log in details to look at your information.

Why you may want to stop access



Some reasons you may want to stop access:

 You only needed your chosen person to help you for a short period of time, for example when you were ill and you needed help managing your health



 You want to give access to another person, for example your new carer



 Your relationship with your chosen person has broken down

Further information



These guides provide more information:

- 'Protecting your GP online records' guide about staying safe online
- 'GP online services' guide, with help when you forget or lose your login details



You can ask for them at your surgery, on the surgery website, or online at: www.nhs.uk/GPonlineservices

Help and support



If you need help using the internet, or need advice on how to use GP online services look at the 'GP online services' guide at your surgery or online at:

www.nhs.uk/GPonlineservices



All illustrations @CHANGE www.changepeople.org